Toledo-Lucas County Health Department Seasonal Influenza Activity Summary

MMWR Week 48 November 26-December 2, 2017

Local Surveillance:

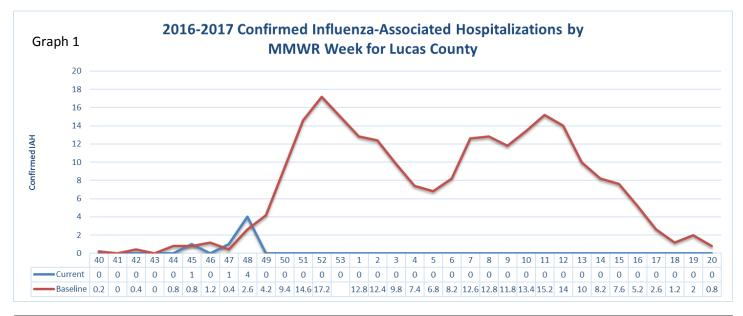
Current Influenza Activity Levels:

Lucas County had **4** confirmed Influenza-associated Hospitalizations (IAH) reported in week 48, bringing the total to **6** cases as of December 2, 2017.

Gender Distribution of Cases: 83% female, 17% male

Lucas County accounts for 1.9% of the IAH reported in Ohio.

Graph 1 illustrates the current confirmed Influenza-Associated Hospitalizations compared to baseline, which is a five year average.



	Current Week's Composite Intensity Indicator*																															
								Х																								
40	41	42	43	44	45	46	47	48	49	50	51	52	1	2	3	4	5	6	7	8	9	10	11	12	13	14	15	16	17	18	19	20

	High	Mod	Low	Minimal							
ĺ	* Combination of ED visit data and Influenza-										
	associated Hospitalizations.										

ED Visits are comprised of Influenza-like illness and respiratory syndrome.



MAIN OFFICE

635 North Erie Street Toledo, Ohio 43604 419.213.4100

WESTERN CLINIC SITE

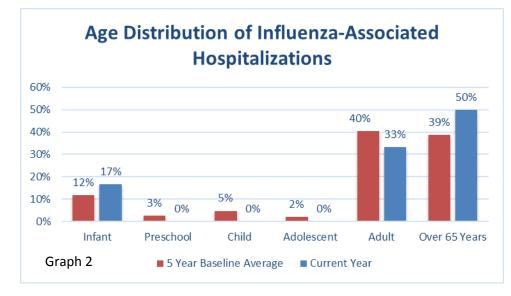
330 Oak Terrance Blvd. Holland, Ohio 43528 419.213.6255

1

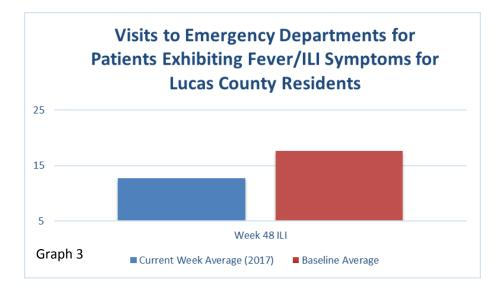
For more information on state and local flu surveillance, please contact: Lauren Wagener (419) 213-4264 WagenerL@co.lucas.oh.us

Toledo-Lucas County Health Department Seasonal Influenza Activity Summary

MMWR Week 48 November 26-December 2, 2017



The number of emergency department visits with patients exhibiting fever/ILI symptoms was below baseline for MMWR 48. ILI (Influenza-Like Illness) is defined as a *fever greater than or equal to 100 degrees F AND a cough or sore throat*. (Graph 3)



Summary of State Data: Current Ohio Activity Level (Geographic Spread) – Regional

Definition: Increased ILI in > 2 but less than half of the regions AND recent (within the past 3 weeks) lab confirmed influenza in the affected regions, OR institutional outbreaks (ILI or lab confirmed) in > 2 but less than half of the regions AND recent (within the past 3 weeks) lab confirmed influenza in the affected regions.

Cont.

Toledo-Lucas County Health Department Seasonal Influenza Activity Summary

MMWR Week 48 November 26-December 2, 2017

During MMWR Week 48, public health surveillance data sources indicate minimal intensity for influenza-like illness (ILI) in outpatient settings reported by Ohio's sentinel providers. The percentage of emergency department visits with patients exhibiting constitutional symptoms are above baseline levels statewide; fever and ILI specified ED visits are below baseline levels. Reported cases of influenza-associated hospitalizations are above the seasonal threshold*. There were 92 influenza-associated hospitalizations reported.

State Surveillance:

- ODH lab has reported 35 influenza tests from specimens sent from various submitters. 2017-2018 influenza season results: (1) A/pdmH1N1; (22) A/H3N2; (1) Influenza B; (through 12/2/2017).
- The National Respiratory and Enteric Virus Surveillance System (NREVSS) has reported 11380 influenza tests performed at participating facilities. 2017-2018 influenza season positive results: (0) H1N1, (10) A/H3N2, (115) Flu A Not Subtyped, and (37) Flu B (through 12/2/2017).
- 0 pediatric influenza-associated mortalities have been reported during the 2017-2018 season (through 12/2/2017).
- No novel influenza A virus infections have been reported during the 2017-2018 season (through 12/2/2017).
- Incidence of confirmed influenza-associated hospitalizations in 2017-2018 season = 257 (through 12/2/2017).

Regional Surveillance*: During week 47 (November 19 – November 25, 2017), the proportion of outpatient visits for ILI in Region 5 (Ohio is in Region 5) was 1.55%, which is below the regional baseline of 1.8%. West Virginia, Indiana, and Michigan reported Sporadic Activity; Ohio (Regional for Week 48) and Pennsylvania reported Local Activity; Kentucky reported Regional Activity

National Surveillance*: During week 47 (November 19 – November 25, 2017), Most U.S. states reported Minimal influenza activity. The proportion of outpatient visits for ILI was 2.3%, which is above the national baseline of 2.2%. Four of 10 regions reported ILI at or above their region-specific baseline level. The most frequently identified influenza virus type reported by public health laboratories was influenza A (H3N2).

*Regional and National surveillance data are reported one week later than Ohio state and local data

Flu Information:

Study: H3N2 mutation in egg-based vaccines lowered efficacy

Experts say production challenges show need for better flu vaccines

State, Regional and National data is provided by the Ohio Department of Health

ODH Influenza Activity Summary MMWR 48